

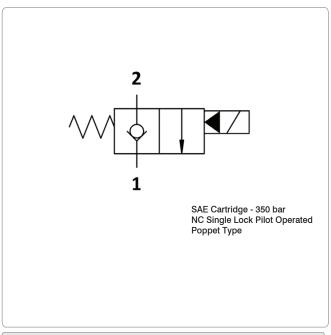
WINMAN WVS0.S08 Serisi Solenoid Valfler / WVS0.S08 Series Solenoid Valves



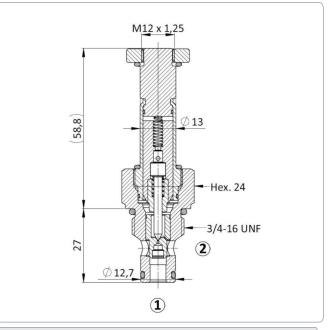
Açıklama / Description

Solenoid operated, 2-way 2-positions, normally closed, piloted poppet type, screw-in cartridge valve. Typically used as a blocking or load holding device for high pressure circuits. When the coil is de-energized, the WVS0.S08 acts as check valve allowing free flow from 1 to 2, while blocking from 2 to 1. When the coil is energized the poppet lifts and opens the 2 to 1 flow path. In this operation mode, flow from 1 to 2 is severely restricted. The rigid design using a 1-piece body contributes to minimize the effect of eccentricities in cavity and provides great reliability. Low pressure drop thanks to optimized flow path.

Sembol / Symbol



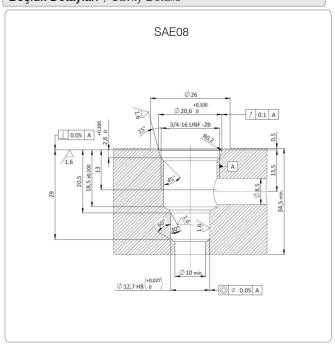
Enine Kesit / Cross Section



Teknik Özellikler / Technical Features

All external surfaces are zinc plated and corrosion-proof.
All valve parts are made of high strength steel. Poppet
is hardened and ground to ensure minimal wear and
extended service life. Coil seals protect the solenoid system.
Manual override options. Industry SAE common
cavity.

Boşluk Detayları / Cavity Details



1



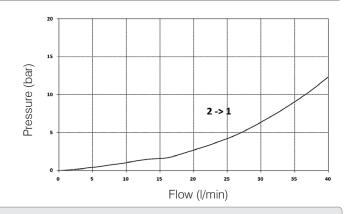
WINMAN WVS0.S08 Serisi Solenoid Valfler / WVS0.S08 Series Solenoid Valves

Teknik Veri / Technical Data

Maximum operating pressure	350 bar
Maximum flow	40 l/min
Maximum internal leakage	0,25 cm³ /min @ 350 bar
External component treatment	Zn/Fe - standard (96h) Zn/Ni (720h)
Switch ON Time	30 ms
Switch OFF Time	50 ms
O-ring Temperature Range	-30° C to 110° C (standard sealing NBR - BUNA-N)
Oil Temperature Range	-30° C to 110° C
Fluids	Mineral - based or synthetics with lubricating properties
Viscosities	7,4 to 420 cSt
Minimum pull-in voltage	85% of nominal
Filtration	20/18/15 ISO 4406 (maximum filtration admitted)
Orientation	No restrictions
Installation torque	40 - 45 Nm (Hex. 24) 🖏
Technical specifications for characterization	See page X
Oil testing condition	ISO VG 46 cSt
Seal kit code	SK.030 and SK.027 (coil)
Coil	18W (for more detalis see page X)
Weight	0,110 kg

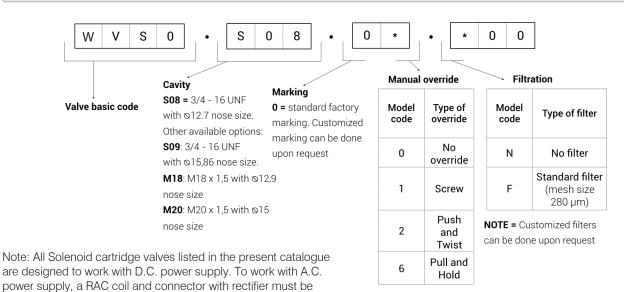
Performans Detayları / Performance Details

Note: The performance chart illustrates flow handling capacity 2 to 1 (energized). p/Q curve is recorded at TOil = 40°C and 46 cSt.



Sipariş Kodu / Ordering Code

contact representative.



used. For any additional information, please contact your Sales