

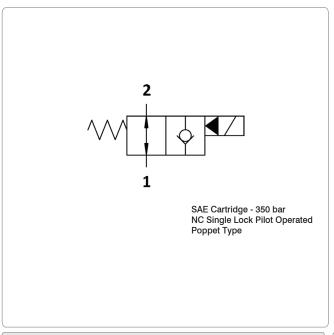
## WINMAN WVK0.S08 Serisi Solenoid Valfler / WVK0.S08 Series Solenoid Valves



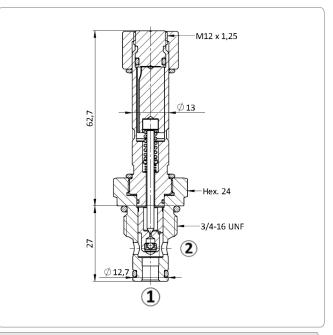
#### Açıklama / Description

Solenoid operated, 2-way 2-positions, normally open, piloted poppet type, screw-in cartridge valve. Typically used as a blocking or load holding device for high pressure circuits. When the coil is de-energized, the WKO.508 allows flow bidirectionally from 2 to 1, and from 1 to 2. When the coil is energized the valve closes, blocking flow from 2 to 1. In this mode, flow from 1 to 2 is allowed once the pressure overcomes the force of the solenoid. The rigid design using a 1-piece body contributes to minimize the effect of eccentricities in cavity and provides great reliability. Low pressure drop thanks to optimized flow path.

### Sembol / Symbol



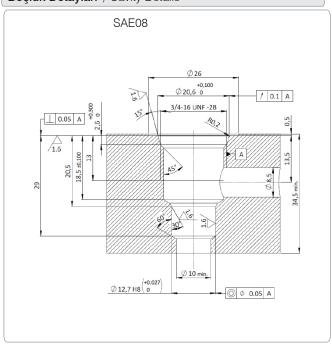
### Enine Kesit / Cross Section



# Teknik Özellikler / Technical Features

All external surfaces are zinc plated and corrosion-proof. All valve parts are made of high strength steel. Poppet is hardened and ground to ensure minimal wear and extended service life. Coil seals protect the solenoid system. Manual override option Industry SAE common cavity. It replaces the previous WVM0.S08.

# Boşluk Detayları / Cavity Details



1



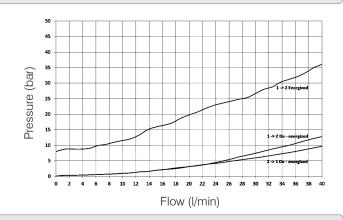
## WINMAN WVK0.S08 Serisi Solenoid Valfler / WVK0.S08 Series Solenoid Valves

#### Teknik Veri / Technical Data

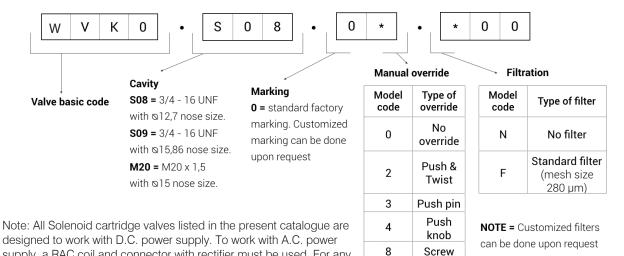
Maximum operating pressure	350 bar
Maximum flow	40 l/min
Maximum internal leakage	0,25 cm <sup>3</sup> /min @ 350 bar
External component treatment	Zn/Fe - standard (96h)
	Zn/Ni (720h)
Switch ON Time	100 ms
Switch OFF Time	50 ms
O-ring Temperature Range	-30° C to 110° C (standard sealing NBR - BUNA-N)
Oil Temperature Range	-30° C to 110° C
Fluids	Mineral - based or synthetics with lubricating properties
Viscosities	7,4 to 420 cSt
Minimum pull-in voltage	85% of nominal
Filtration	20/18/15 ISO 4406 (maximum filtration admitted)
Orientation	No restrictions
Installation torque	40 - 45 Nm (Hex. 24)
Technical specifications for characterization	See page X
Oil testing condition	ISO VG 46 cSt
Seal kit code	SK.031 and SK.027 (coil)
Coil	18W (for more detalis see page X)
Weight	0,130 kg

#### Performans Detayları / Performance Details

Note: The performance chart illustrates flow handling capacity in both directions 1 to 2 (de-energized/energized) and 2 to 1 (de-energized). p/Q curves are recorded at TOil = 40°C and 46 cSt.



#### Sipariş Kodu / Ordering Code



Screw

supply, a RAC coil and connector with rectifier must be used. For any additional information, please contact your Sales contact representative